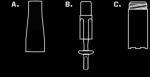
IN THE BOX







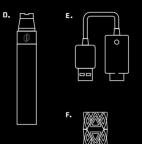
B. DART

C. CHAMBER D. BATTERY

E. CHARGER

F. GRIP

G. COTTON SWABS





You have a one year warranty on your Puffco Plus that covers the battery and charger. Chambers are not covered. For additional information on your warranty, see the troubleshooting section at https://www.puffco.com/pages/support




Puffco products are intended for, and must be used only by persons of legal age according to state and/or federal law. Puffco reserves the right to verify the age of any customer prior to purchase.

Puffco products are NOT intended for any use which is illegal under any state or federal law.

Puffco products are not intended to diagnose, treat, cure, or prevent any disease or medical condition. If you are pregnant, nursing, taking medication for a medical condition, please consult your physician before using any Puffco product.

🕱 🛟 (E F©

INSTRUCTIONS



 Press down on the top to extend the dart. This makes scooping up concentrates much easier.

TEMPERATURE



Regularly clean the gold contacts on the battery and chamber to ensure proper connection. Only use Puffco Plus chamber with Puffco Plus battery.

Sesh Mode provides 12 seconds of continuous

heating. Double click the button to engage

Sesh Mode: wait 1 second and inhale.

Allow 1 second for the chamber to heat up

Slow long inhales yield the best results.

Remove the dart when thoroughly cleaning.

DON'T:

DO:

before inhaling.

Keep pen vertical at all times.

SESH MODE

Don't fill the chamber above the air holes. Don't dry fire the device. Do not fire more than 4 times consecutively. Used Chambers are not covered under Warranty. **Warning:** Chamber may be hot after use.

CLEANING

This is not a vape pen, it's the first pocket nail. Use a cotton swab after each use to remove remaining byproduct. Preheat the chamber to free up excess material before cleaning. Clean the gold pins on the battery and chamber to ensure proper connection.

CHARGING

The Puffco Plus battery fully charges in approximately 45 minutes.

Red indicates charging.

Green indicates fully charged.

